



SIERRA SANDS UNIFIED

Accountability Progress Report October 25, 2012



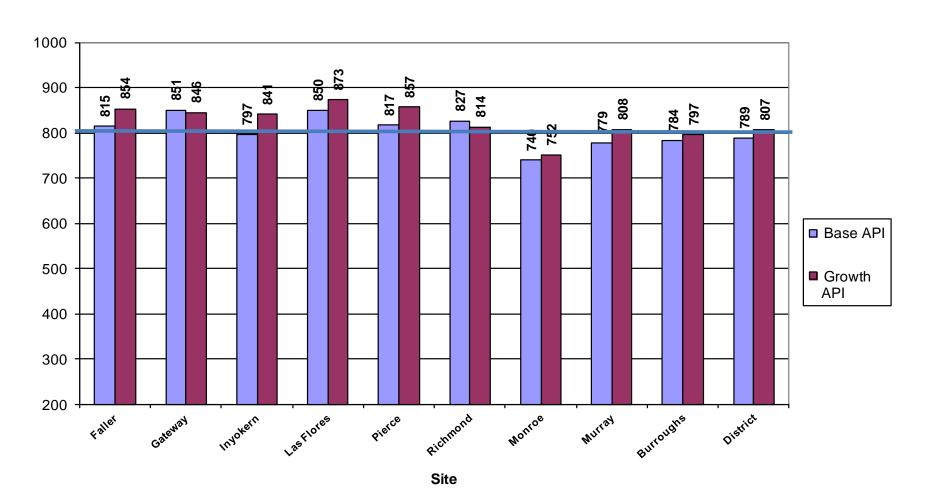
Accountability Progress Report



- State Accountability System: API- Academic
 Performance Index-measures academic growth from one
 year to the next
- <u>Federal Accountability System</u>: AYP- Adequate Yearly Progress-all students will achieve performance targets each year and be 100% proficient in ELA and math by 2013-14



Academic Performance Index (API) 2011 Base/ 2012 Growth





District Level Data
State Accountability (API)

Year	API Base	API Growth	Annual Growth
2012	789	<u>807</u>	+18
2011	788	789	+1
2010	775	788	+13
2009	770	777	+7
2008	753	768	+15
2007	<u>753</u>	750	-3



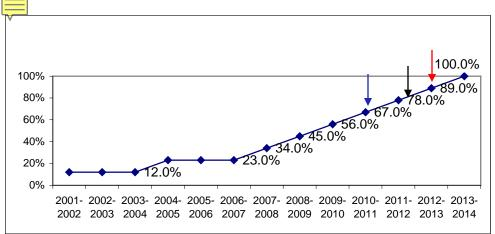


Adequate Yearly Progress The Basics

- 1. Must have at least a 95% participation rate in ELA and math
 - SSUSD met this criteria
- 2. Percent proficient in ELA and math-(targets change each year) Goal-100% of students (including all subgroups) proficient or higher by 2013-14

2012 target = 78% for ELA and 78.2% for Math

- SSUSD ELA 60.6%
- SSUSD Math 60.9%
- 3. API-(target changes each year)
 2012 target = 740 or 1 point growth
 - SSUSD API 807 (18 point growth)
- 4. Graduation rate 2012 target = 90%
 - SSUSD 90.91%

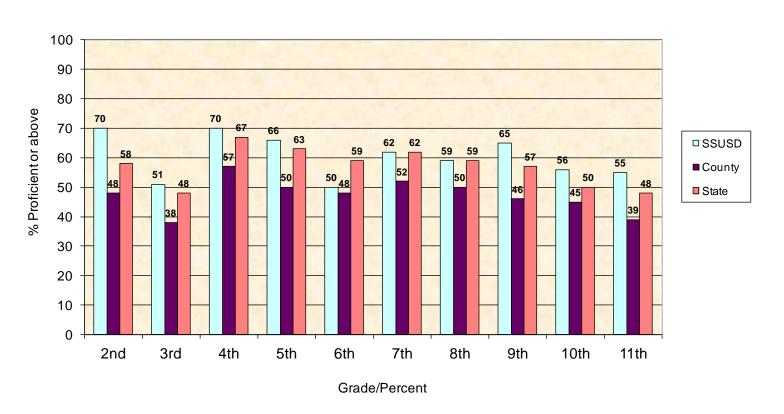


Minimum AMOs

	ELA	Math
Elementary and		
Middle School		
2011	67.6%	68.5%
2012	78.4%	79.0%
2013	89.2%	89.5%
2014	100%	100%
High School		
2011	66.7%	66.1%
2012	77.8%	77.4%
2013	88.9 %	88.7 %
2014	100%	100%
Unified District		
2011	67.0%	67.3%
2012	78.0%	78.2%
2013	89.0 %	89.1%
2014	100%	100%

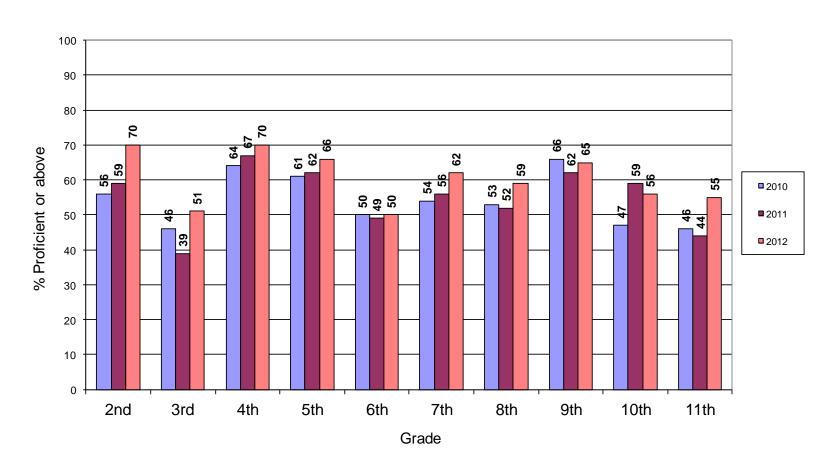


California Standards ~ ELA District ~ County ~ State Grades 2 - 11 2012



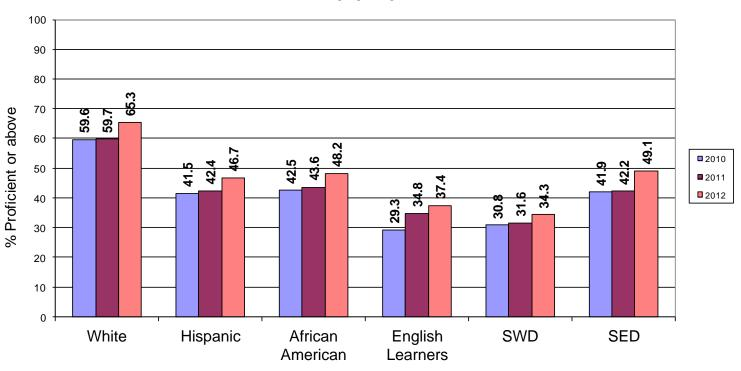


Sierra Sands Unified English Language Arts 2010~ 2012



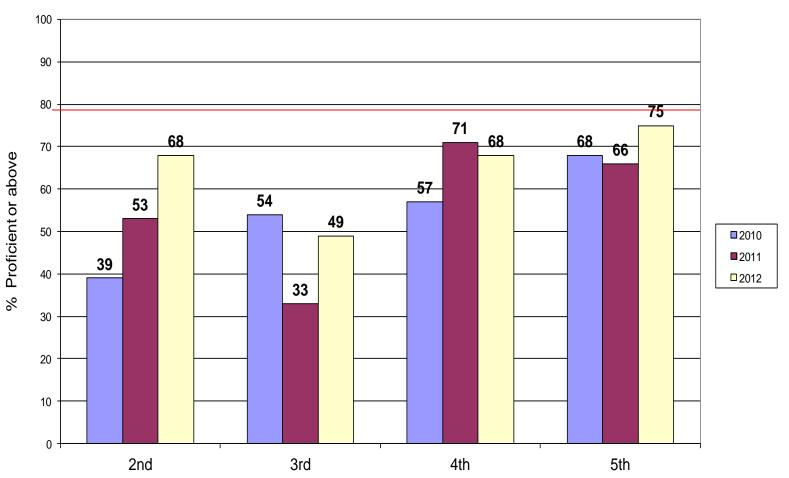


Sierra Sands Unified Subgroup Data English Language Arts 2010~ 2012



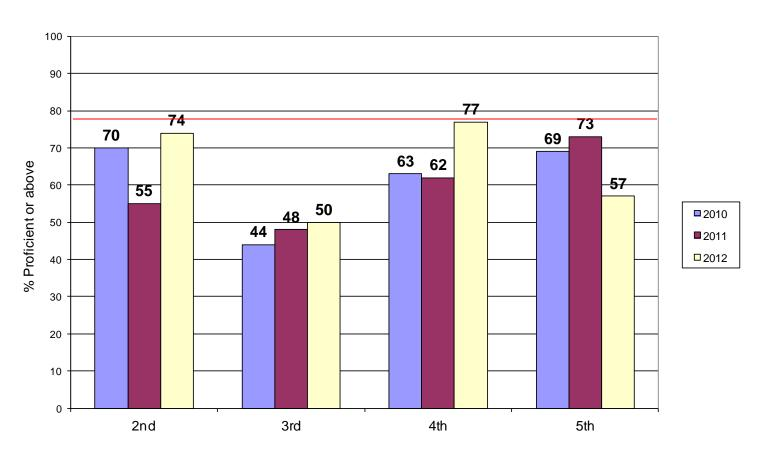


Faller Elementary School English Language Arts 2010 ~ 2012



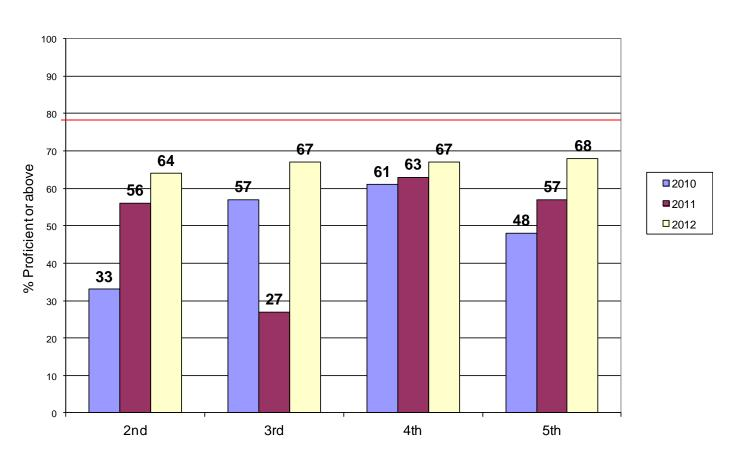


Gateway Elementary School English Language Arts 2010 ~ 2012



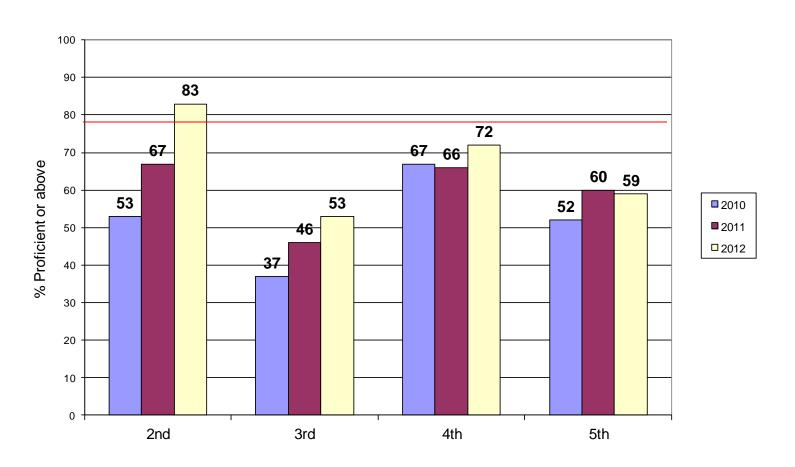


Inyokern Elementary School English Language Arts 2010 ~ 2012



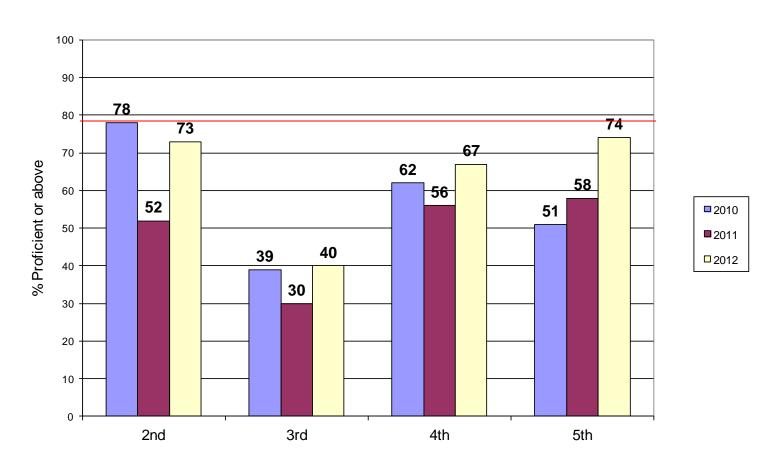


Las Flores Elementary School English Language Arts 2010 ~ 2012



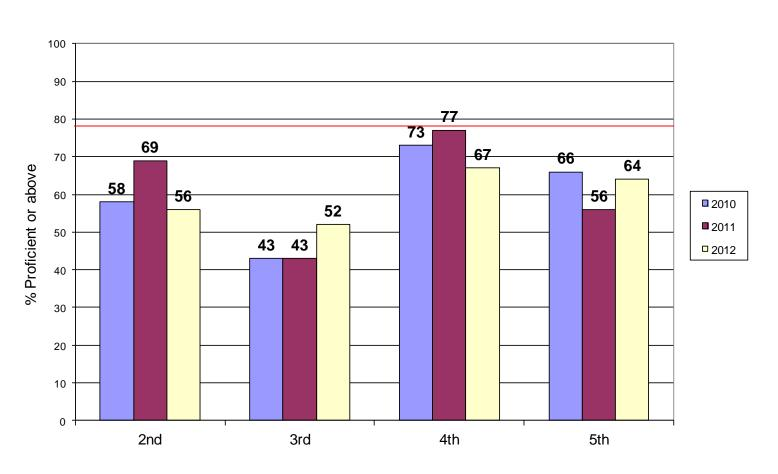


Pierce Elementary School English Language Arts 2010 ~ 2012



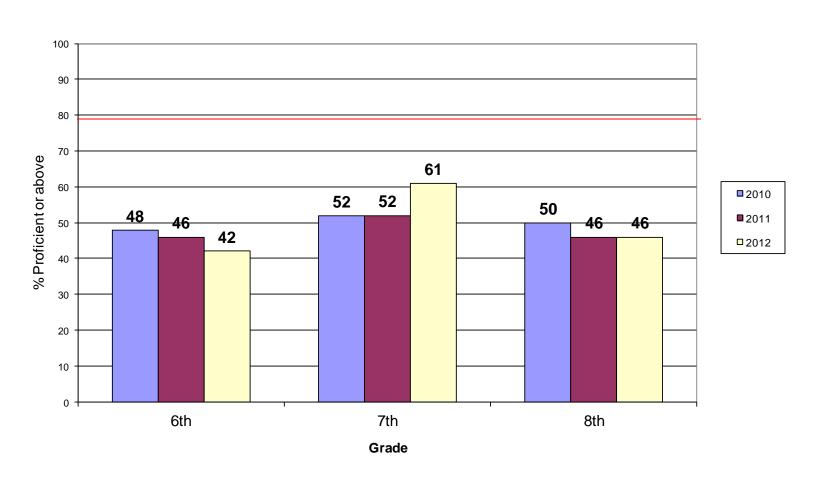


Richmond Elementary School English Language Arts 2010 ~ 2012



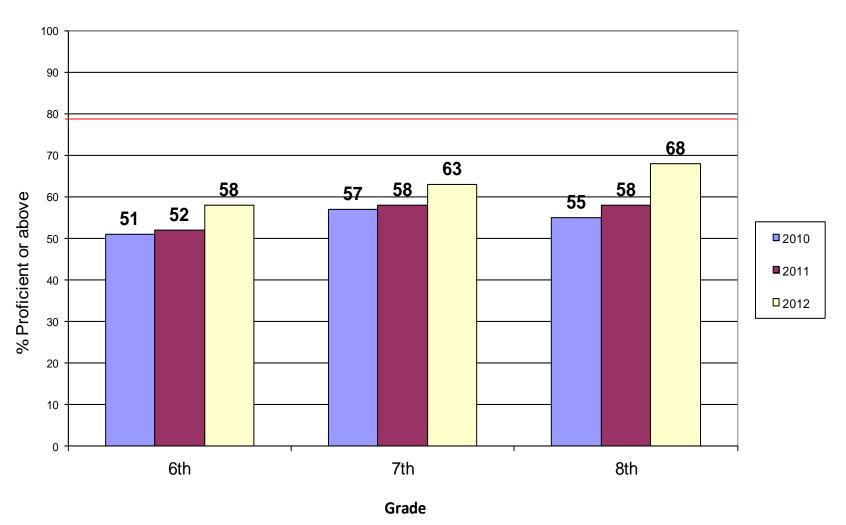


James Monroe Middle School English Language Arts 2010 ~ 2012



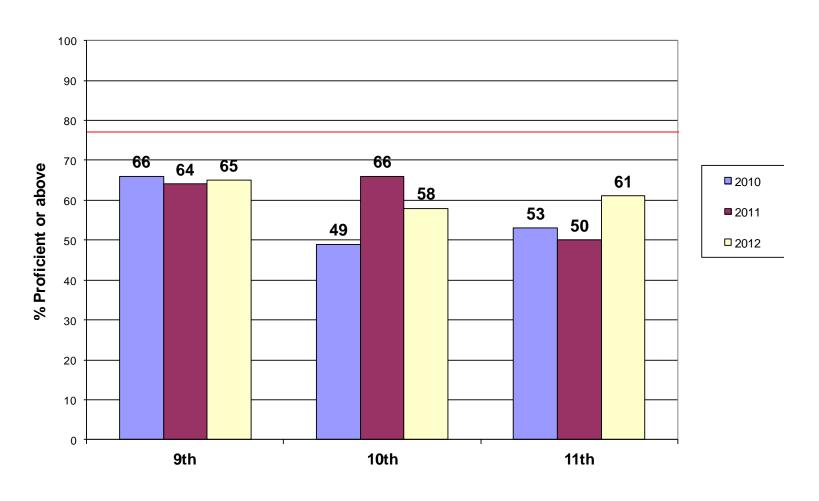


Murray Middle School English Language Arts 2010 ~ 2012



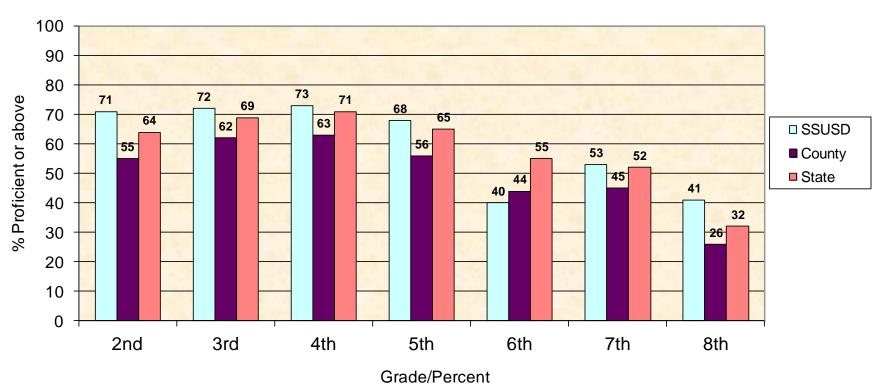


Burroughs High School English Language Arts 2010 ~ 2012



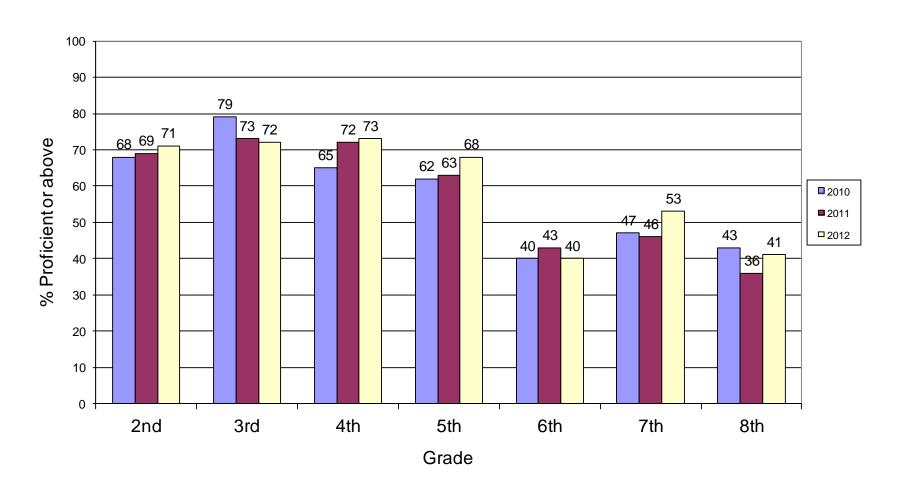


California Standards ~ Mathematics District ~ County ~ State Grades 2 - 8 (General Math) 2012



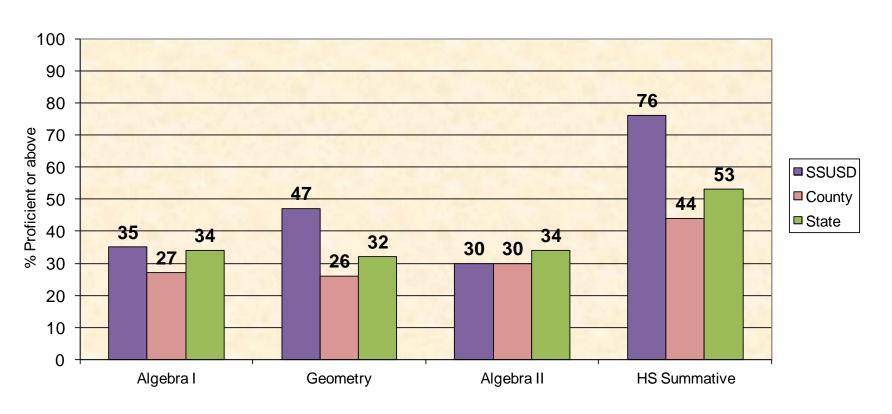


Sierra Sands Unified Mathematics 2010 ~ 2012



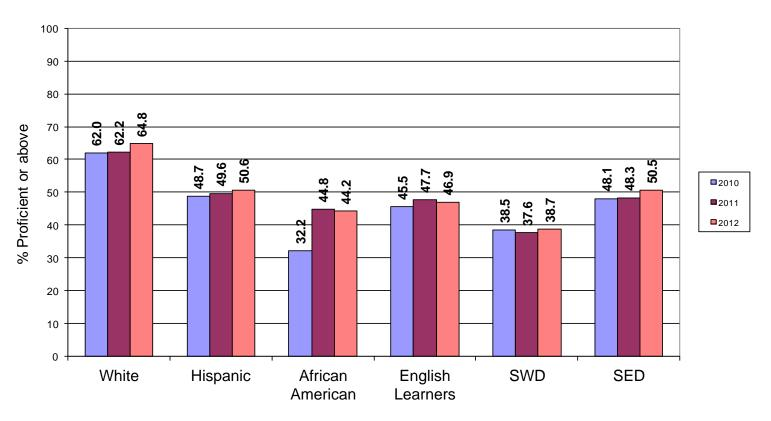


California Standards ~ Mathematics District ~ County ~ State 2012



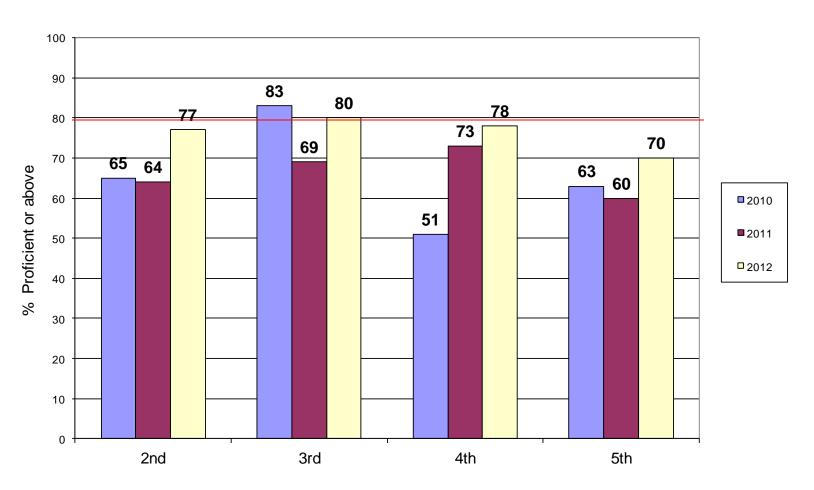


Sierra Sands Unified Subgroup Data Mathematics 2010~ 2012



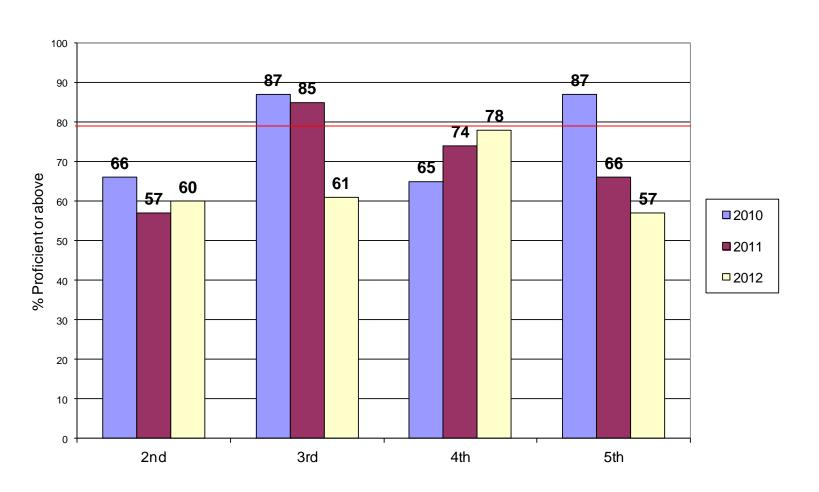


Faller Elementary School Mathematics 2010 ~ 2012



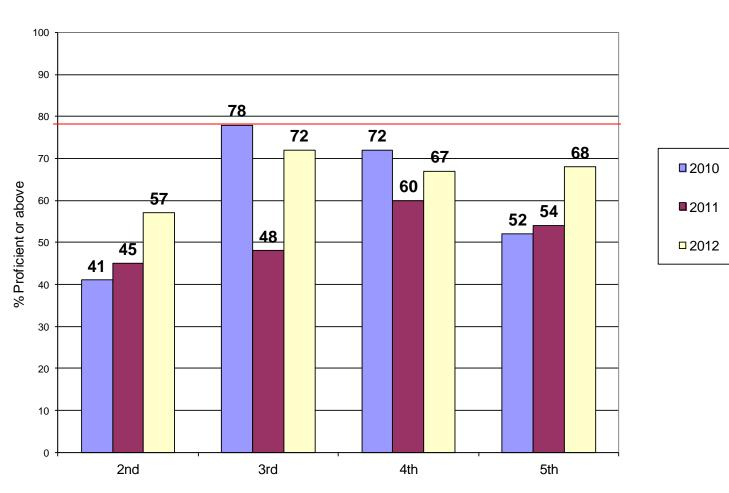


Gateway Elementary School Mathematics 2010 ~ 2012



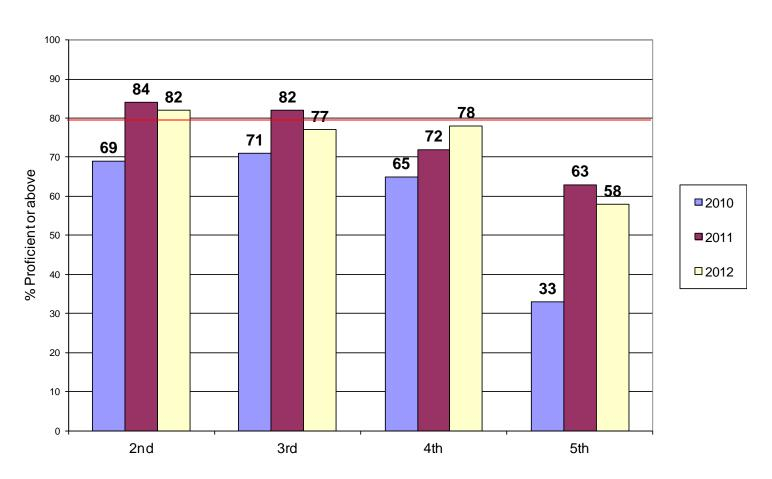


Inyokern Elementary School Mathematics 2010 ~ 2012



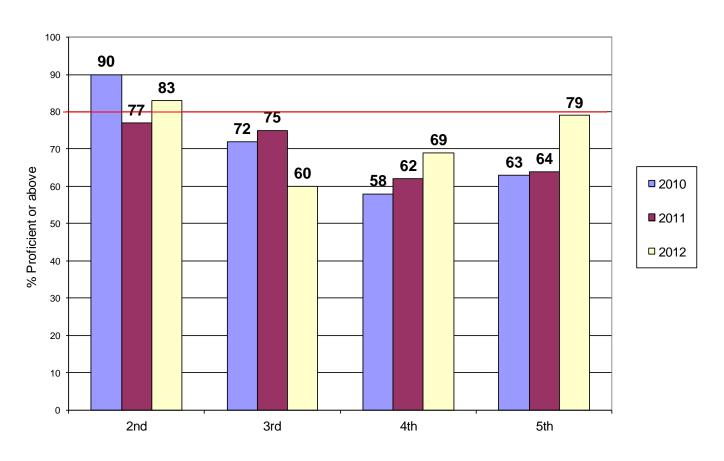


Las Flores Elementary School Mathematics 2010 ~ 2012



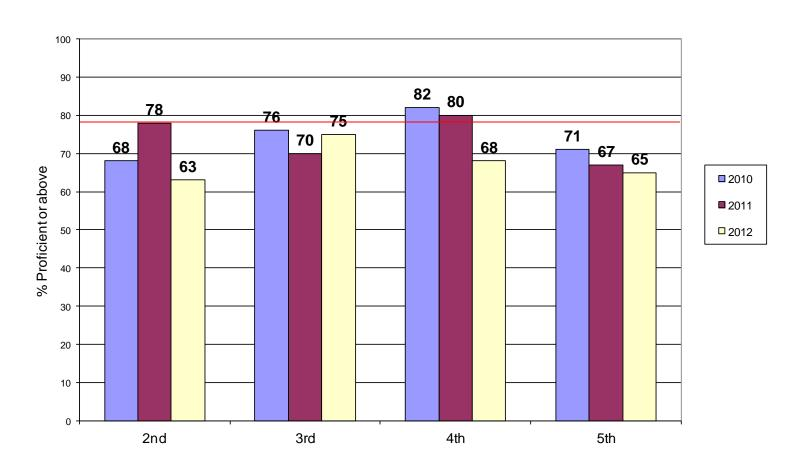


Pierce Elementary School Mathematics 2010 ~ 2012



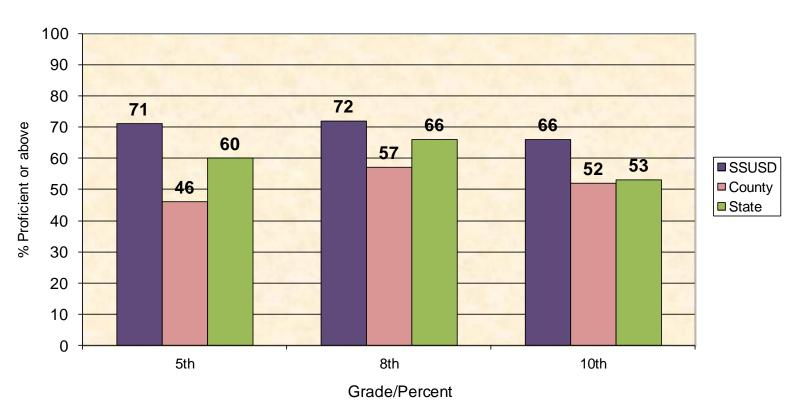


Richmond Elementary School Mathematics 2010 ~ 2012



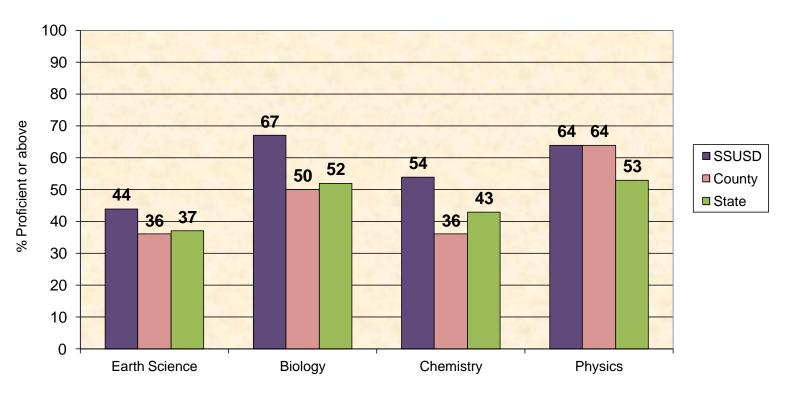


California Standards ~ Science District ~ County ~ State 2012



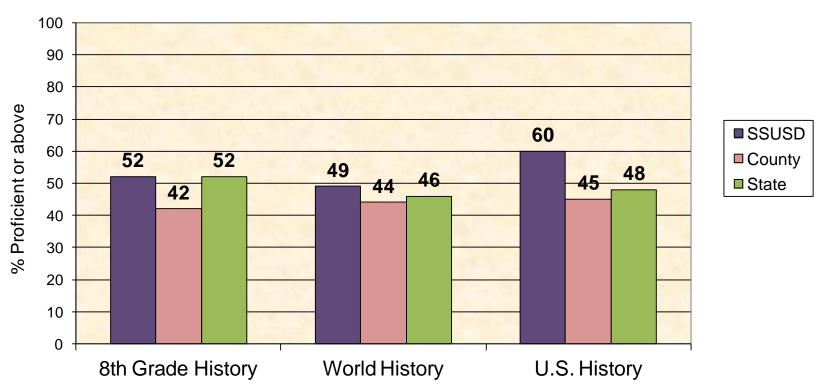


California Standards ~ Science End of Course Exam District ~ County ~ State 2012



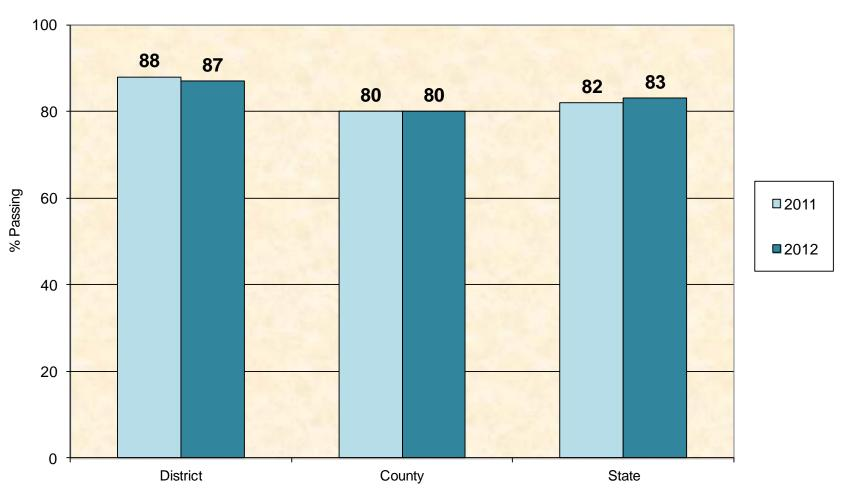


California Standards ~ History - Social Science End of Course Exam District ~ County ~ State 2012



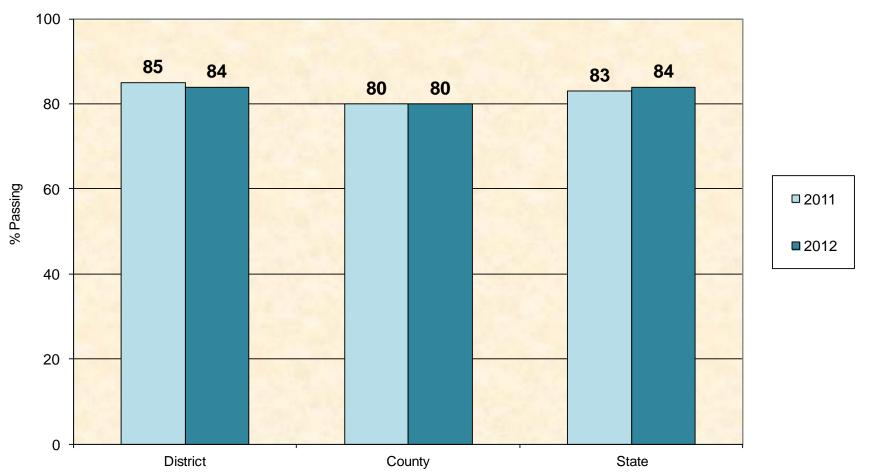


California High School Exit Exam District ~ County ~ State Tenth Grade Census English Language Arts 2011 and 2012

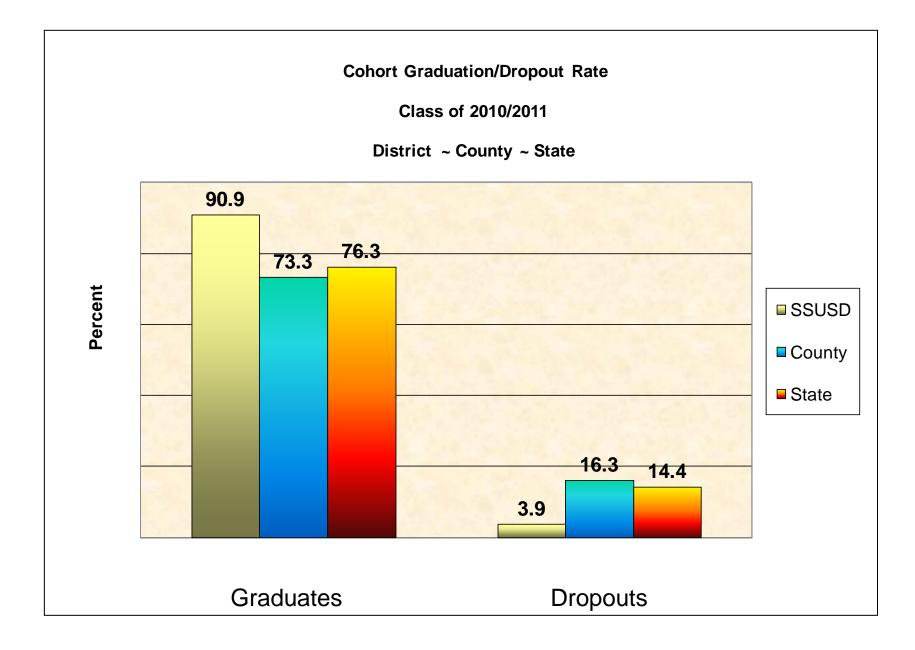




California High School Exit Exam District ~ County ~ State Tenth Grade Census Mathematics 2011 ~ 2012









Federal Accountability Status-Elementary

School	# Criteria	# Criteria Met	Criteria Not Met	Status
Faller (API 854)	17	17	0	Frozen Year 1 PI
Gateway	17	13	Math- Overall and 3 sub groups	Not PI
Inyokern	13	13	0	Frozen Year 1 PI
Las Flores	13	10	Math- Overall and 2 sub groups	Not PI
Pierce	21	20	Math- 1 subgroup	Year 1 PI
Richmond	21	12	ELA-Overall and 3 sub groups Math-Overall and 4 sub groups	Year 2 PI



Federal Accountability Status-Secondary and District

School	# Criteria	# Criteria Met	Criteria Not Met	Status
Monroe	17	14	ELA-1 sub group Math-2 sub groups	Not Title 1
Murray	17	17	0	Not Title 1
Burroughs	18	10	ELA-Overall and 2 sub groups Math-Overall and 3 sub groups Graduation Rate-1 sub group	Not Title 1
Mesquite	4	3	Math-Overall	Not Title 1
District	30	19	ELA-3 sub groups Math-Overall and 6 sub groups Graduation-1 sub group	Year 2 PI



Program Improvement Requirements

Site

- Year 1
 - Parent Notification of PI status and School Choice
 - Complete Academic Program Survey and implement nine essential components- revise SPSA
 - Professional Development- 10% of site Title 1 funds
- Year 2
 - Parent Notification of PI status and School Choice
 - Implement SPSA
 - Professional Development- 10% of site Title 1 funds
 - Supplemental Educational Services (SES)
- Year 3 "corrective action"



Program Improvement Requirements

District

- Year 1-
 - Parent Notification
 - Complete District Assistance Survey and implement components
 - Complete other District Surveys: ELSSA (EL), ISS (Special Ed)
 - Revise LEA Plan- Addendum
 - Set aside10% of Title 1 for professional development
 - Set aside 20% of Title 1 for School choice
- Year 2-
 - Same as Year 1 and implement LEA Plan
 - Set aside 20% of Title 1 for School choice AND Supplemental Educational Services
- Year 3
 - Corrective action, Revise LEA Plan



District Focus



To continue to improve student achievement and close the achievement gap, the district will:

- align instruction to state and common core standards
- fully implement benchmarks and progress monitoring
- provide strategic intervention and support to those students who have been identified as not meeting grade level standards
- accelerate and challenge students in order to maximize performance
- identify and provide professional development to ensure the skills necessary to target specific needs of students